



#### 603 S2

### **Anniversary Edition**



The powerful 603 S2 Anniversary Edition combines the accuracy and transparency of our acclaimed Continuum mid-range cone with the scale and authority of two dedicated bass drivers. Featuring upgraded crossovers for even more transparency and a unique trim-ring to celebrate its status, the 603 S2 Anniversary Edition is the most sophisticated affordable floor-standing loudspeaker we've ever made.

Technical features Decoupled Double Dome aluminium tweeter

Continuum cone FST™ midrange

Paper bass cone Flowport™

Description 3-way vented-box system

Drive units 1x ø25mm (1 in) aluminium dome high-frequency

1x ø150mm (6 in) Continuum cone FST midrange

2x ø165mm (6.5 in) Paper bass cone

Frequency Range -6dB at 29Hz and 33kHz

Frequency Response 48Hz - 28kHz ±3dB

Sensitivity 88.5dB spl (2.83V, 1m)

Harmonic Distortion 2nd and 3rd harmonics (90dB, 1m)

<1% 90Hz - 22kHz <0.5% 120Hz - 20kHz

Nominal impedance  $8\Omega$  (minimum  $3.0\Omega$ )

Recommended amplifier power

30W - 200W into  $8\Omega$  on unclipped programme

Dimensions Height: 985mm (38.8 in) cabinet only

1055mm (41.5 in) with plinth

Width: 190mm (7.5 in) cabinet only

320mm (12.6 in) with plinth

Depth: 340mm (13.4 in)

370mm (14.6 in) with plinth

Net Weight 24.1kg (53.1 lb)

Boxed Weight 31.7kg (69.9 lb - single)

Finishes Cabinet: Grille

Matte Black Black
Matte White Grey
Oak Grey
Red Cherry Black









#### 606 S2

## Anniversary Edition



The 606 S2 Anniversary Edition is the seventh generation of our iconic 600 Series standmount speaker. The ideal combination of size and power, it blends our advanced Continuum cone with an improved crossover for even more insight in your music. 25 years on, it remains the standard for attainable performance loudspeakers.

Technical features Decoupled Double Dome aluminium tweeter

Continuum cone bass / midrange

Flowport™

Description 2-way vented-box system

Drive units 1x ø25mm (1 in) aluminium dome high-frequency

1x Ø165mm (6.5 in) Continuum cone bass / midrange

Frequency Range -6dB at 40Hz and 33kHz

Frequency Response 52Hz - 28kHz ±3dB

Sensitivity 88dB spl (2.83Vrms, 1m)

Harmonic Distortion 2nd and 3rd harmonics (90dB, 1m)

<1% 100Hz - 22kHz <0.5% 150Hz - 20kHz

Nominal impedance  $8\Omega$  (minimum  $3.7\Omega$ )

Recommended amplifier power

30W - 120W into  $8\Omega$  on unclipped programme

Dimensions Height:

345mm (13.5 in)

Width:

190mm (7.5 in)

Depth:

300mm (11.8 in) cabinet only

324mm (12.8 in) including grille and terminals

Net Weight 6.9kg (15.2 lb)

Boxed Weight 16kg (35.3 lb - pair)

Finishes Cabinet: Grille:

Matte Black
Matte White
Oak
Red Cherry

Black
Black
Grey
Black



#### 607 S2

### **Anniversary Edition**



Offering power and scale that belies its compact form, the 607 S2 Anniversary Edition features the Continuum cone and updated crossovers to ensure exceptional resolution and musicality. Place them on stands or on a bookshelf for fantastic stereo sound, or use them as rear speakers in a powerful home theatre system.

Technical features Decoupled Double Dome aluminium tweeter

Continuum cone bass / midrange

Flowport™

Description 2-way vented-box system

1x ø25mm (1 in) aluminium dome high-frequency Drive units

1x ø130mm (5 in) Continuum cone bass / midrange

-6dB at 40Hz and 33kHz Frequency Range

52Hz - 28kHz ±3dB Frequency Response

Sensitivity 84dB spl (2.83V, 1m)

Harmonic Distortion 2nd and 3rd harmonics (90dB, 1m)

<1% 110Hz - 22kHz <0.5% 180Hz - 20kHz

 $8\Omega$  (minimum  $3.0\Omega$ ) Nominal impedance

Recommended amplifier power

30W - 100W into  $8\Omega$  on unclipped programme

Dimensions Height: 300mm (11.8 in)

Width: 165mm (6.5 in)

Depth: 207mm (8.1 in) cabinet only

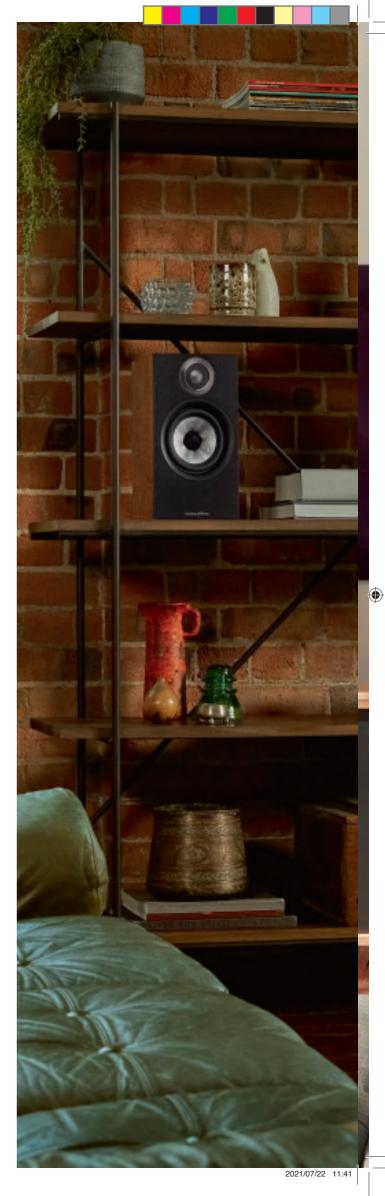
231mm (9.1 in) including grille and terminals

4.7kg (10.4 lb) Net Weight

Boxed Weight 11.2kg (24.7 lb - pair)


Finishes Cabinet: Grille:

> Matte Black Black Grey Matte White Oak Grey Red Cherry Black











#### HTM6 S2

### **Anniversary Edition**

Powerful enough to partner with 603 S2 Anniversary Edition and compact enough to fit with any piece of furniture, HTM6 S2 Anniversary Edition brings more realism and accuracy to your movie experience.



Decoupled Double Dome aluminium tweeter

Continuum cone bass / midrange

Flowport™

Description

2-way vented-box system

Drive units

1x ø25mm (1 in) aluminium dome high-frequency 2x ø130mm (5 in) Continuum cone bass / midrange

Frequency Range

-6dB at 42Hz and 33kHz

Frequency Response

72Hz - 28kHz ±3dB

Sensitivity

87dB spl (2.83Vrms, 1m)

Harmonic Distortion

2nd and 3rd harmonics (90dB, 1m)

<1% 100Hz - 22kHz <0.5% 200Hz - 22kHz

Nominal impedance

 $8\Omega$  (minimum  $4.3\Omega$ )

Recommended amplifier power

30W - 120W into  $8\Omega$  on unclipped programme

Dimensions

Height: 160mm (6.3 in)

Width: 480mm (18.9 in)

Depth: 255mm (10.0 in) cabinet only

279mm (11.0 in) including grille and terminals

Net Weight

7.8kg (17.2 lb)

Boxed Weight

9.2kg (20.3 lb - single)

Finishes

Cabinet:

Matte Black Matte White Oak Red Cherry Black Grey Grey Black

Grille:



**(** 



## SUBWOOFERS

#### ASW610XF



This large three-way centre-channel speaker delivers unprecedented power and transparency, for totally convincing voice reproduction. It's designed to be paired with larger speakers in the range, such as the 703 floorstanders.

Technical features

Dual voice coil drive unit Paper/Aramid Fibre stiffened cone 500W ICEpower® amplifier

Description

Active closed-box subwoofer system

Drive units

ø250mm (10 in) paper/Aramid Fibre cone long-

throw

Frequency range

-6dB at 18Hz and 25/140Hz adjustable (EQ at A)

Frequency response

±3dB 25Hz - 40/140Hz adjustable (EQ at A)

Bass Extension

-6dB at 18Hz (position A) -6dB at 23Hz (position B) -6dB at 28Hz (position C)

Amplifier

Power output: 500W

Rated power

Consumption: 94W/0.8W standby

Input impedance:  $33k\Omega$ Signal / noise: >80dB

Functions:

Input level (line in)

Input level (speaker in) Low-pass filter frequency (line in only) Low-pass filter bypass Bass extension Bass roll-off alignment Auto sense on/

standby
Phase switch

Inputs:

Line In (RCA Phono) Speaker in (Binding post)

12v trigger (3.5mm jack)

Low-pass filter

Active 4th -order, variable cut-off frequency

Dimensions

Height: 325mm (12,8 in) not including feet

Width: 325mm (12.8 in) Depth: 374mm (14.7 in) including grille and controls

Net weight

15.5kg (34.4 lb)


Finishes

Cabinet: Black

White


Grille:

Black Light Grey











This high performance two-way centre speaker is a great choice for home cinema set-ups in smaller rooms, where space is at a premium. Partner it up with the more compact 700 Series speakers, such as the 706 or the 704.

**Technical features** 

Paper/Aramid Fibre cone drive unit 200W ICEpower® amplifier

Description

Active closed-box subwoofer system

Drive units

ø250mm (10 in) paper/Aramid Fibre cone long-throw

Frequency range

-6dB at 20Hz and 25/140Hz adjustable (EQ at A)

Frequency response

±3dB 27Hz - 40/140Hz adjustable (EQ at A)

Bass Extension

-6dB at 20Hz (position A) -6dB at 25Hz (position B)

-6dB at 30Hz (position C)

Amplifier

Power output: 200W

Rated power

40W/0.5W standby Consumption:

Input impedance:  $33k\Omega$ Signal / noise: >90dB

Functions: Input level (line in)

> Input level (speaker in) Low-pass filter frequency

(line in only)

Low-pass filter bypass

Bass extension

Bass roll-off alignment Auto sense on/standby

Phase switch

Inputs: Line In (RCA Phono)

Speaker in (Binding post) 12v trigger (3.5mm jack)

Low-pass filter

Active 4th -order, variable cut-off frequency

Dimensions

Height: 310mm (12.2 in) not including feet

Width: 310mm (12.2 in) Depth: 375mm (14.8 in) including grille and controls

Net weight

12.5kg (27.6 lb)

Finishes

Cabinet: Black

White Black

Grille:

Light Grey

#### 



This large three-way centre-channel speaker delivers unprecedented power and transparency, for totally convincing voice reproduction. It's designed to be paired with larger speakers in the range, such as the 703 floorstanders.

**Technical features** 

Paper/Aramid Fibre cone drive unit 200W ICEpower® amplifier

Description

Active closed-box subwoofer system

Drive units

ø200mm (8 in) paper/Aramid Fibre cone long-throw

Frequency range

-6dB at 23Hz and 25/140Hz adjustable (EQ at A)

Frequency response

±3dB 32Hz - 40/140Hz adjustable (EQ at A)

Bass Extension

-6dB at 23Hz (position A) -6dB at 28Hz (position B)

-6dB at 36Hz (position C)

Amplifier

Power output: 200W

Rated power:

Consumption: 40W/0.5W standby

Input impedance:  $33k\Omega$ Signal / noise: >90dB

Functions: Volume level (line in)

Volume level (speaker in) Low-pass filter frequency

(line in only)

Low-pass filter bypass Bass extension

Bass roll-off alignment Auto sense on/standby

Phase switch

Line In (RCA Phono) Inputs:

> Speaker in (Binding post) 12v trigger (3.5mm jack)

Low-pass filter

Active 4th -order, variable cut-off frequency

Dimensions

Height: 260mm (10.2 in) not including feet

Width: 260mm (10.2 in) Depth: 330mm (13 in) including grille and controls

Net weight

8.85kg (19.5 lb)

Finishes

Cabinet: Black

White Black

Grille:

Light Grey





# Bowers & Wilkins 600 Series ANNIVERSARY EDITION

For decades, we have poured our passion for performance and our love of music into everything we do, from our most affordable loudspeakers to our studio-quality 800 Series Diamond range. Now, our 600 Series has turned 25 – an occasion we think is worth celebrating in style.

Introducing the 600 Series Anniversary Edition. **bowerswilkins.com** 

For the love of music.



